

STANDARD SPECIFICATION

Safety & Security

- ABS (Anti-lock Braking System) with EBD (Electronic Braking Distribution) and EBA (Emergency Braking Assistance)
- Airbags: Adaptive driver and front passenger airbags (includes passenger airbag deactivation function)
- Airbags: Driver and front passenger airbags
- Airbags: Front and rear curtain airbags
- Alarm (Thatcham category 1 approved)
- · Automatic door locking when moving off
- Automatic hazard light activation upon heavy brake application
- · Child locking functionality on rear doors
- Deadlocking
- Electronic code immobiliser
- ESP (Electronic Stability Programme) with Hill Start Assist
- Front optimised safety headrests and rear retractable headrests (x3), height-adjustable
- Front three-point retractable seatbelts, with force limiters
- Front and rear disc brakes
- Gear Shift Indicator (manual version only)
- Headlights left on audible warning
- Isofix child seat fittings (x2) in the second row with zip cover
- PEUGEOT Connect SOS and Assistance
- Programmable cruise control and speed limiter
- Lane Keeping Assist
- Speed limit recognition and recommendation
- · Driver attention warning
- Seatbelt unfastened on the move with audible and visual alert for front and rear seats
- Full size spare wheel (Petrol/Diesel versions)
- · Puncture kit (EV versions)
- Tyre pressure sensors
- Exterior temperature indicator with ice warning

Lighting & Visibility

- Rear reversing lights
- Visibility pack: automatic headlights
- Visibility pack: 'follow me home' headlights

Comfort and Convenience

- Electric power steering with reach and rake adjustable steering column
- Front windscreen wiper with 'Magic Wash' cleaning system
- Map pockets on front seat backs
- · Multifunction trip computer
- 'One-touch' electric front windows with pinch protection
- PEUGEOT i-Cockpit®: compact steering wheel
- PEUGEOT i-Cockpit®: 7.0" capacitive colour touchscreen
- Push button start
- Tailgate with heated rear windscreen & wiper blade

Interior Features

- Dashboard, front panel finish: Carbon effect
- Rear windscreen wiper triggered automatically in reverse gear
- Gear lever automatic in full grain leather and satin chrome
- Gear lever manual in satin chrome (6 speed gearbox)
- 'Piano' keys: Gloss black plated toggle switches to access main functions of the vehicle
- Seating: -1/3 2/3 folding rear seat
- Seating: driver and front passenger seat manual adjustment
- (longitudinal and back rest angle)

In Car Entertainment

- Bluetooth® telephone facility
- DAB Radio (Digital Audio Broadcasting)
- Mirror Screen®: (Apple CarPlay™, Android Auto and MirrorLink®)
- Smartphone docking station
- Voice recognition (radio, navigation and telephony features)
- 6-Speaker radio, MP3 compatible
- 12 V socket

Exterior Features

- Body-colour exterior door handles
- Gloss black rear cluster connecting strip
- Model designation badges front and rear



ACTIVE

(Available as Petrol, Diesel and EV)



Active Specification

Safety and Security

Active Safety Brake (EV Versions)

Comfort and Convenience

- Manual air conditioning
- Automatic air conditioning (EV versions)
- Pre-heating functionality (EV versions)
- Low centre console with 2 cupholders
- High centre console with 2 cup holders (EV versions)
- Electric and heated door mirrors
- Manual rear view mirror
- Manual parking brake Electric parking brake (EV versions)
- Manual rear windows
- Parking sensors rear
- PEUGEOT i-Cockpit® with 3.5" instrument panel
- Push Button Start

Interior Features

- Leather steering wheel
- Seating: driver and front passenger comfort seats
- Seating: Tri-material 'Pneuma' and 'Rimini' cloth seat trim with orange double stitch detail distinctive 'Tooth' design

In Car Entertainment

- USB Socket (x1) front
- USB Socket (x2) front including 1 USB-C (EV versions)
- USB Socket (x2) rear (EV versions)

- 16" 'Taksim' alloy wheels (Petrol/ Diesel versions)
- 16" Elborn Alloy wheels (EV versions)
- Door mirror shells: Colour coded Radiator grille: Chrome chequered
- Radiator grille: body-colour chequered and gloss black edge trim (EV versions)
- Dichroic badging including front lion, 'e' monogram on C-pillar and tailgate (EV versions)
 Diamond black rear spoiler
 Gloss black wheel arch extensions
- (EV versions)

- Lighting and Visibility
 Halogen headlights
- LED daytime running lights with distinctive 'Tooth' design

ALLURE

(Available as Petrol, Diesel and EV)



Active Specification +

Comfort and Convenience

- Automatic air conditioning
 - High centre console with 2 cup holders
- Central front armrest with storage compartment
- Electric, heated and power folding door mirrors
- Electrochrome rear view mirror
- Electric parking brake
- 'One-touch' electric rear windows with pinch protection
- PEUGEOT 3D i-Cockpit®: Configurable 3D head-up instrument panel
- Parking sensors front

Interior Features

- Seating: Tri-material 'Cozy' leather effect and 'Isabella' cloth seat trim with light blue double
- Visibility Pack: Automatic windscreen wipers

In Car Entertainment

- Smartphone charging plate
- USB Socket (x2) front including 1 USB-C
- USB Socket (x2) rear

Exterior Features

- 16" 'Soho' diamond cut alloy wheels (Petrol/ Diesel versions)
- 16" 'Elborn' alloy wheels (EV versions)
- Gloss black B-pillar
- Rear bumper with gloss black finish

Lighting & Visibility

- Visibility pack: automatic windscreen wipers Rear full LED 3D PEUGEOT signature
- 'Claw Effect' lights (with daylight function)



208 GT LINE

(Available as Petrol, Diesel and EV)



Allure Specification

Safety and Security

- Active Safety Brake (Night
- function, cyclists, pedestrians) Extended traffic sign recognition

Comfort and Convenience

- Frameless Electrochrome rear view mirror
- Visio Park 1: 180° Colour Reversing Camera

Interior Features

- Seating: Tri-material 'Capy' leather effect and 'Isabella' cloth seat trim with lime green double stitch detail
- Mistral full-grain perforated leather steering wheel with Aikinite stitch detail and satin chrome
- 'GT' line emblem
- Lime green contrast stitching to armrest, front centre console, door panels and dashboard fascia
- 8-colour personalisable ambient lighting

Exterior Features

- 17" 'Camden' diamond cut two tone alloy wheels (Petrol/ Diesel versions)
- 17" 'Shaw' diamond cut two tone alloy wheels (EV versions)
- Door mirror shells: Nera Black
- Gloss black wheel arch extensions
- GT Line model designation
- badging (Petrol/Diesel versions) Radiator grille: Dark chrome chequered and gloss black edge
- Rear lower bumper gloss black 'diffuser effect' trim
- Exhaust pipe: twin chrome right hand side (Petrol/Diesel versions)
- Diamond Black roof

Exterior Lighting and VisibilityFull LED headlights with Smartbeam Assist LED daytime running lights: 3-Claw Headlight with distinctive 'Tooth' design

e-208 GT

(Available as EV)



GT Line Specification +

Safety and Security

Active blind spot monitoring

Comfort and Convenience

Peugeot 'Open and Go' Hands free access and start

Interior Features

- Seating: Tri-material grey Alcantara® and 'Isabella' cloth seat trim with lime green and blue stitch detail
- Seating: Front heated seats (x2)
- 'Piano' keys: Gloss black plated toggle switches to access touchscreen functions

Exterior Features

- 17" Shaw Alloys with puncture repair kit
- GT model designation badges





Images used for illustration purposes only. Wheel trims vary according to market. Please refer to alloy wheel options.

NEW PEUGEOT 208: PRICE LIST (PRICES VALID FROM 01/01/2020)

	Level	Model Description	Fuel Type	Speed	WLTP Co2	Tax Band	Annual Road Tax	RRSP*
		1.2 Puretech 75 bhp	Petrol	5-Speed	124	A2	€180	€18,300
\		1.2 Puretech 100 bhp	Petrol	6-Speed	TBC	A2	€180	€19,550
	Active	1.2 Puretech 100 bhp Auto	Petrol	8-Speed	132	A2	€180	€21,550
		1.5 BlueHDI 100bhp	Diesel	6-Speed	109	A2	€180	€21,750
		Electric 136 bhp (50 kWh) Auto**	Electric	-	0	AO	€120	€27,334
		1.2 Puretech 100 bhp	Petrol	6-Speed	124	A2	€180	€21,450
	Allure	1.2 Puretech 100 bhp Auto	Petrol	8-Speed	132	A2	€180	€23,450
		1.2 Puretech 130 bhp Auto	Petrol	8-Speed	TBC	A3	€190	€24,950
		1.5 BlueHDI 100 bhp	Diesel	6-Speed	109	A2	€180	€23,650
		Electric 136 bhp (50 kWh) Auto**	Electric	-	0	A0	€120	€28,994
		1.2 Puretech 100 bhp	Petrol	6-Speed	126	A2	€180	€23,595
\		1.2 Puretech 100 bhp Auto	Petrol	8-Speed	134	A2	€180	€25,595
	GT Line	1.2 Puretech 130 bhp Auto	Petrol	8-Speed	TBC	A3	€190	€27,095
		1.5 BlueHDI 100 bhp	Diesel	6-Speed	110	A2	€180	€25,795
		Electric 136 bhp (50 kWh) Auto **	Electric	-	0	A0	€120	€31,040
	GT	Electric 136 bhp (50 kWh) Auto **	Electric	-	0	AO	€120	€32,660

^{*} Dealer delivery related charges, metallic paint and tyre recycling levy not included ** Includes SEAI grant and VRT rebate

ALL-NEW PEUGEOT e-208

100% ELECTRIC WITHOUT COMPROMISE

LIVE THE POWER OF CHOICE

The all-new PEUGEOT 208 is not only available with a choice of petrol or diesel powertrains but is also available as an 100% electric vehicle.

The all-new PEUGEOT e-208 features the following key elements:

TECHNICAL

Electric 50 kWh 136hp powertrain

The all-new PEUGEOT e-208 offers a lively and stimulating drive thanks to its 100% electric powertrain. You benefit from immediate reactivity with 260Nm of torque from 0kph and enjoy a serene* driving experience with no vibration.

e-CMP platform

The new e-CMP platform has been developed to incorporate a high voltage battery whilst preserving space

on board and boot volume. Particular attention was given to weight reduction and balance to make sure the driving experience in the all-new PEUGEOT 208 is as rewarding as possible.

Range 350km WLTP

Charging flexibility with 3 modes available:

Domestic (AC): 10A /3kW from a regular socket, full charge in 24 hours (accessory cable needed). **Fast (AC)** 32A / 7kW from a Wall Box, full charge in 7.5 hours.

Rapid (DC) 100kW from a dedicated public terminal, 80% charged in 30 minutes.

USAGE

3 driving modes

In the all-new PEUGEOT e-208 you will be able to chose between 3 driving modes:

- Sport: priority given to performance (0-100kph in 8.1s)
- Normal: daily usage
- · Eco: priority given to range

2 braking modes

The all-new PEUGEOT e-208 also benefits from 2 braking modes that helps you make the best of your range:


- Moderate: sensation similar to an ICE engine
- Emphasised: deceleration controlled with accelerator pedal

Specific animations

The all-new PEUGEOT e-208 features specific technological animations and menus on the touchscreen so that youcan access easily all the information needed.

*Take care when driving as other road users may not be accustomed to electric vehicles. All-new PEUGEOT e-208 is fitted with an acoustic vehicle alerting system.





MYPEUGEOT® APPLICATION

Control Your Vehicle Remotely

With the MyPeugeot App you can view the following anywhere and any time:

- The progress and status of the vehicle charge
- Your consumption statistics for every journey
- Eco-driving tips

You can also remotely control certain vehicle functions via the App such as:

- Activating, stopping and scheduling the battery charge
- The pre-programming of the heating or air conditioning within the vehicle

EXTERIOR STYLING

The all-new PEUGEOT e-208 comes with distinctive and exclusive touches

A body coloured chequered front grille with gloss black edge trim.

The Lion logo featuring a specific dichroic treatment which changes colour from different angles depending on the exterior lighting.

The C-pillar comes with a specific 'e' monogram badging as well as the name of the car at the rear

Images used for illustration purposes only. Wheel trims vary according to market. Please refer to alloy wheel options.

NEW PEUGEOT 208: OPTIONS PRICE LIST

ALL-NEW PEUGEOT 208

CHOOSE YOUR OPTIONS (1/2)

	CODE					RRSP
		ACTIVE	ALLURE	GT LINE	GT	
PAINT						
Bianca White (available on Petrol / Diesel versions only)	POWP	•	0	-	-	€235
Metallic paint	MO	O	0	0	O	€565
Special / pearlescent paint	M6/M5	-	0	•	O	€645
SAFETY AND SECURITY						
Drive Assist Pack: Adaptive Cruise Control 30 (manual versions) - Allure	ZVCB	-	0	-	-	€740
Drive Assist Pack: Adaptive Cruise Control 30 (manual versions) - GT Line	ZVCB	-	-	•	-	€295
Drive Assist Pack Plus: Adaptive Cruise Control with Stop and Go (EAT8 versions) + Lane Positioning Assist + Lane Positioning Assist - Allure	ZVCC	-	•	-	-	€935
Drive Assist Pack Plus: Adaptive Cruise Control with Stop and Go (EAT8 versions) + Lane Positioning Assist + Lane Positioning Assist - GT Line	ZVCC	-	-	O	O	€490
COMFORT & CONVENIENCE						
Visio Park 180° (rear view camera)	WY38	O	-	-	-	€295
Visio Park 180° (rear view camera)	WY24	-	0	•	•	€295
Semi Auto Park Assist (manual gearbox)	WY45	-	-	0	-	€490
Full Park Assist (automatic gearbox)	WY42	-	-	0	•	€685
11 kW triphase On board charger (EV versions)	LZ04	O	0	•	O	€390
Peugeot 'Open and Go' handsfree access and start	YD07	-	0	•	O	€390
Electric, heated and power folding door mirrors (includes electric rear windows)	RL05	O	•	•	•	€390
Automatic air conditioning	RE07	O∕• EV	•	•	•	€390

O = Optional. ● = Standard. - = Not available.

NEW PEUGEOT 208: OPTIONS PRICE LIST

ALL-NEW PEUGEOT 208

CHOOSE YOUR OPTIONS (2/2)

KEY: ○ = Optional. • = Standard = Not available.	CODE	ACTIVE	ALLURE	GT LINE	GT	RRSP
INTERIOR FEATURES						
Seating: Nappa Mistral full grain leather seat trim with heating function (passenger and driver), electric adjustments and massage function (driver)	OP4	-	0	•	-	€2070 Allure €1755 GT Line
CONNECTED 3D NAVIGATION						
10" capacitive colour touchscreen with 3D Navigation	ZJ17	-	0	0	0	€685
EXTERIOR FEATURES						
Cielo panoramic glass roof	ОК01	-	0	0	0	€685
EXTERIOR LIGHTING AND VISIBILITY						
Full LED Headlights with smartbeam assist LED daytime running lights: 3- Claw headlight with distinctive 'Tooth' Design	WV63	-	0	•	•	€1,075
			300		200 and 187	

NEW PEUGEOT 208: RANGE EQUIPMENT

ALL-NEW PEUGEOT 208 EQUIPMENT (1/3)	ACTIVE	ALLURE	GT LINE	GT		ACTIVE	ALLURE	GT LINE	GT
SAFETY & SECURITY					COMFORT & CONVENIENCE				
ABS (Anti-lock Braking System) with EBD (Electronic Braking Distribution)	•	•	•	•	Manual air conditioning	•	-	-	-
and EBA (Emergency Braking Assistance)	<u>•</u>				Automatic dual zone climate control *	o/• EV	•	•	•
Airbags: Adaptive driver and front passenger airbags (includes pas- senger airbag deactivation function)	•	•	•	•	Pre-heating functionality (EV versions)	•	•	•	•
Airbags: Driver and front passenger side airbag	•	•	•	•	Low centre console	•	-	-	-
Airbags: Front and rear curtain airbags	•	•	•	•	High centre console with 2 cup holders	o/• EV	•	•	•
Alarm (Thatcham category 1 approved)	•	•	•	•	Central front armrest with storage compartment *	-	•	•	•
Automatic door locking when moving off	•	•	•	•	Electric and heated door mirrors	•	-	-	-
Automatic hazard light activation upon heavy brake application	•	•	•	•	Electric, heated and power folding door mirrors	-	•	•	•
Child locking functionality on rear doors	•	•	•	•	Manual rear view mirror	•	-	-	-
Deadlocking	•	•	•	•	Electrochrome rear view mirror	-	•	-	-
Electronic code immobiliser	•	•	•	•	Frameless Electrochrome rear view mirror	-	-	•	•
ESP (Electronic Stability Programme) with Hill Start Assist	•	•	•	•	Manual parking brake	•	-	-	-
Front optimised safety headrests and rear retractable headrests (x3), height-adjustable.	•	•	•	•	Electric parking brake *	o/• EV	•	•	•
					7 kW monophase On board charger (EV versions)	•	•	•	•
Front three-point retractable seatbelts, with force limiters	•	•	•	•	Electric power steering with reach and rake adjustable steering column	•	•	•	•
Front and rear disc brakes	•	•	•	•	Front windscreen wiper with 'Magic Wash' cleaning system	•	•	•	•
Gear Shift Indicator (manual version only)	•	•	•	-	Map pockets on front seat backs	•	•	•	•
Headlights left on audible warning	•	•	•	•	Multifunction trip computer	•	•	•	•
Isofix child seat fittings (x2) in the second row	•	•	•	•	'One-touch' electric front windows with pinch protection	•	•	•	•
Isofix child seat fittings – passenger seat	-	-	•	•	Manual rear windows	•	_	_	_
PEUGEOT Connect SOS and Assistance	•		•	•	'One-touch' electric rear windows with pinch protection	_	•	•	•
Programmable cruise control and speed limiter	•	•	•	•	Parking sensors – rear	•	•	•	•
Drive Assist Pack Plus: Adaptive cruise control with Stop & Go function, Lane positioning assist (automatic gearbox)	-	0	0	•	Parking sensors – front and rear	-	•	•	•
Lane Keeping Assist	•	•	•	•	Visio Park 1: 180° Colour Reversing Camera	0	0	•	•
Speed limit recognition and recommendation	•	•	•	•	PEUGEOT i-Cockpit®: compact steering wheel	•	•	•	•
Active Safety Brake (Night function, cyclists, pedestrians)	-	_	•	•	PEUGEOT i-Cockpit®: 7.0" capacitive colour touchscreen	•	•	•	•
Active blind spot monitoring	-	_	-	•	PEUGEOT i-Cockpit® with 3.5" instrument panel display	•	-	-	-
Driver attention warning	•	•	•	•	PEUGEOT 3D i-Cockpit®: Configurable 3D head-up instrument panel	-	•	•	•
Seatbelt unfastened on the move audible and visual alert for front and	•	•	•		Push button start	•	•	•	•
rear seats				,	Tailgate with heated rear windscreen & wiper blade	•	•	•	•
Full size spare wheel (Petrol/Diesel versions)	•	•	•	•	Rear windscreen wiper triggered automatically in reverse gear	•	•	•	•
Puncture kit (EV versions)	•	•	•	•	Dark tinted rear side and tailgate windows	-	•	•	•
Tyre pressure sensors	•	•	•	•					
English and the state of the st	_		•						

Exterior temperature indicator with ice warning

NEW PEUGEOT 208: RANGE EQUIPMENT

ALL-NEW PEUGEOT 208 EQUIPMENT (2/3)



















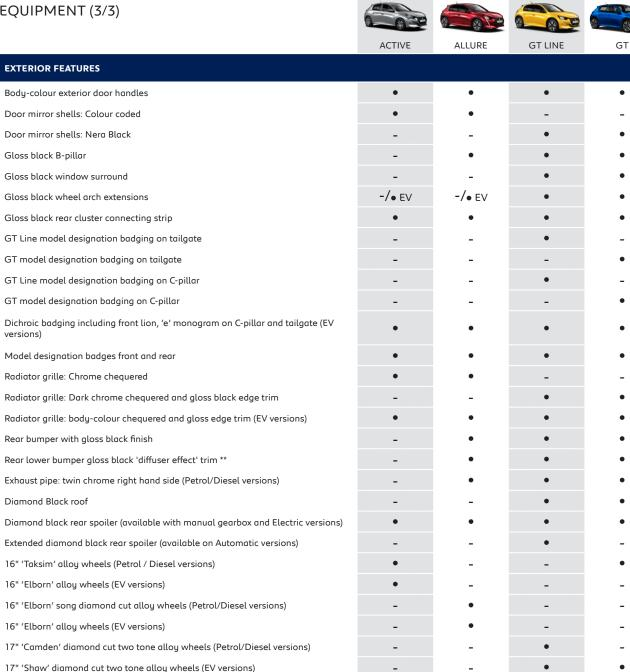
		43	40	(0)
	ACTIVE	ALLURE	GT LINE	GT
INTERIOR FEATURES				
Lime green contrast stitching to armrest, front centre console, door panels and dashboard facia	-	-	•	•
8-colour personalisable ambient lighting	-	-	•	•
Dashboard, front door panel finish: Carbon effect	•	•	•	•
Front and rear carpet mats in black with lime green stitch detail (Petrol / Diesel versions)	-	-	•	•
Front and rear carpet mats in black with specific detailing (EV versions)	-	-	•	•
Gear lever – automatic in full grain leather and satin chrome	•	•	•	•
Gear lever – manual in satin chrome (6 speed gearbox)	•	•	•	_
Front interior light with reading spotlights (x2)	•	•	-	-
Front LED interior light with reading spotlights (x2) and rear LED interior light with timer	-	-	•	•
Leather steering wheel	•	•	-	_
Mistral full-grain perforated leather steering wheel with Aikinite stitch detail and satin chrome 'GT' emblem	-	-	-	•
Pedals and foot rest: aluminium	-	-	•	•
Stainless steel door sill scuff plates	-	-	•	•
'Piano' keys: Gloss black plated toggle switches to access main functions of the vehicle	•	•	•	•
'Piano' keys: Gloss black plated toggle switches to access touchscreen functions**	-	•	•	•
Roof lining – Light Grey	•	•	-	_
Roof lining – Mistral black	-	_	•	•
Seating: driver and front passenger seat manual adjustment (longitudinal and back rest angle)	•	•	•	•
Seating: driver seat mechanical height adjustment	•	•	-	_
Seating: driver and front passenger seat mechanical height adjustment	-	_	•	•
Seating: - 1/3 - 2/3 folding rear seat	•	•	•	•
Seating: driver and front passenger comfort seats	•	•	-	-
Seating: driver and front passenger sport seats	-	-	•	•
Seating: Tri-material 'Pneuma' and 'Rimini' cloth seat trim with orange double stitch detail	•	-	-	-
Seating: Tri-material 'Cozy' leather effect and 'Isabella' cloth seat trim with light blue double stitch detail	-	•	-	-
Seating: Tri-material 'Capy' leather effect and 'Isabella' cloth seat trim with lime green double stitch detail	-	-	•	-
Seating: Tri-material grey Alcantara® and 'Isabella' cloth seat trim with lime green and blue stitch detail	-	-	-	•
Seating: Front heated seats (x2)	-	_	-	•

ACTIVE	ALLURE	GT LINE	GT
•	•	•	•
•	•	•	•
•	•	•	•
•	•	•	•
•	-	-	-
o∕• EV	•	•	•
o∕• EV	•	•	•
•	•	•	•
•	•	•	•
•	•	•	•
•	•	-	-
-	•	•	•
•	•	-	-
-	•	•	•
-	0	•	•
•	•	•	•
-	•	•	•
•	•	•	•
•	•	•	•
-	•	•	•
•	•	•	•
	• • • •	• • • • • • • • • • • • • • • • • • •	• • • • • • • • • • • • • • • • • • •



NEW PEUGEOT 208: RANGE EQUIPMENT

ALL-NEW PEUGEOT e-208 EQUIPMENT (3/3)









NEW PEUGEOT 208: PAINT OPTIONS

ALL-NEW PEUGEOT 208

CHOOSE YOUR PAINT

O = Optional. ● =	Standard	d = Not available.						
		ACTIVE 208	ACTIVE e -208	ALLURE 208	ALLURE e-208	GT LINE 208	GT LINE e-208	GT e-208
SOLID PAINT								
Bianca White	WHIT	0	-	0	-	-	-	-
METALLIC PAINT								
Faro Yellow	ZTM0	•	•	•	•	•	•	•
Cumulus Grey	F4M0	0	0	•	0	•	O	•
Nimbus Grey	VLM0	0	-	•	-	•	-	-
Nera Black	9VM0	•	•	•	O	O	O	•
SPECIAL PAINT								
Elixir Red	VHM5	•	•	•	O	0	O	•
Vertigo Blue	SMM6	-	•	•	O	0	O	•
Pearlescent White	N9M6	•	•	•	O	0	O	•









FARO YELLOW

CUMULUS GREY

NERA BLACK

VERTIGO BLUE









BIANCA WHITE

NIMBUS GREY

ELIXIR RED

PEARLESCENT WHITE

NEW PEUGEOT 208: UPHOLSTERY OPTIONS

ALL-NEW PEUGEOT 208

CHOOSE YOUR UPHOLSTERY OPTIONS

UPHOLSTERY OPTIO	ACTIVE 208/ e-208	ALLURE 208/ e-208	ALLURE 208	GT LINE 208/ e-208	GT LINE 208	GT e - 208
Upholstery	Tri-material 'Pneuma' and 'Rimini' cloth seat trim	Tri-material 'Cozy' leather effect and 'Isabella' cloth seat trim	Nappa Mistral full grain leather seat trim	Tri-material 'Capy' leather effect and 'Isabella' cloth seat trim	Nappa Mistral full grain leather seat trim	Tri-material grey Alcantara® and 'Isabella' cloth seat trim
Trim Code	0PA5	OPA6	0P4H	0PA7	0P4H	0P2A
Top-Stitching	Orange	Light Blue	Charcoal Grey	Lime Green	Charcoal Grey	Lime Green and Light Blue
Availability	•	•	0	•	O	•













Active Allure GT Line GT GT EV Nappa Leather

ALL-NEW PEUGEOT e-208

WHEEL

O = Optional. ● = Standard = Not available.	ACTIVE 208	ACTIVE e-208	ALLURE 208	ALLURE e-208	GT LINE 208	GT LINE e-208	GT e-208
WHEEL DESCRIPTION							
16" 'Taksim' alloy wheels	•	-	-	-	-	-	-
17" 'Jordaan' diamond cut alloy wheels	-	-	0	-	-	-	-
16" 'Elborn' alloy wheels	-	•	-	•	-	-	-
17" 'Camden' diamond cut two tone alloy wheels	-	-	-	-	•	-	-
17" 'Shaw' diamond cut two tone alloy wheels	-	-	-	-	-	•	•
16" 'Soho' diamond effect alloy wheels	-	-	•	-	-	-	-



16" 'Taksim' alloy wheels



16" 'Plaka' steel wheels



16" 'Elborn' alloy wheels



17" 'Jordaan' diamond cut alloy wheels



17" 'Camden' diamond cut two tone alloy wheels



17" 'Shaw' diamond cut two tone alloy wheels

NEW PEUGEOT 208: TECHNICAL SPECIFICATIONS

ALL-NEW PEUGEOT 208

TECHNICAL SPECIFICATION - PETROL/DIESEL

		DIESEL			
	1.2L PureTech 75 S&S 5-speed manual	1.2L PureTech 100 S&S 6-speed manual	1.2L PureTech 100 EAT8 S&S 8-speed automatic	1.2L PureTech 130 EAT8 S&S 8-speed automatic	1.5L BlueHDi 100 6-speed manual
POWERTRAIN					
Fuel type	Petrol	Petrol	Petrol	Petrol	Diesel
Stop and Start functionality	•	•	•	•	•
Cubic capacity (cc)	1199	1199	1199	1199	1499
Maximum power bhp (Kw)	74 (55) @ 5750	100 (75) @ 5500	100 (75) @ 5500	129 (96) @ 5500	100 (75) @ 3500
Maximum torque lb/ft (Nm)	87 (118) @ 2750	151 (205) @ 1750	151 (205) @ 1750	170 (230) @ 1750	184 (250) @ 1750
5-speed manual	•	-	-	-	-
6-speed manual	-	•	-	-	•
8-speed automatic	-	-	•	•	-
BRAKES					
Front and rear discs	•	•	•	•	•
SUSPENSIONS AND TYRES					
Front suspension	Pseudo MacPherson	Pseudo MacPherson	Pseudo MacPherson	Pseudo MacPherson	Pseudo MacPherson
Rear suspension	De-formable Crossmember	De-formable Crossmember	De-formable Crossmember	De-formable Crossmember	De-formable Crossmember
Size - 16" tyres	195/55 R16	195/55 R16	195/55 R16	195/55 R16	195/55 R16
Size - 17" tyres	205/45 R17	205/45 R17	205/45 R17	205/45 R17	205/45 R17
REGULATED EMISSIONS					
Nitrogen Oxides (mg/km)	11.6	16.7	22.2	26	39.8
PERFORMANCE					
Maximum speed (mph)	106	117	117	129	117
Acceleration 0-100 kph driver only (sec)	14.9	9.9	10.8	8.7	10.2
FUEL CONSUMPTION INFORMATION (WLTP V. Low	/ V. High Fuel Consumption)				
Fuel Consumption: Combined (litres/100km).^*^	5.3 - 6.1	5.3 - 6.1	(5.6 - 6.4	5.4 - 6.1	4.0 - 4.6
Carbon Dioxide (CO2) emissions Combined (g/km)**	93 - 98	96 - 102	97 - 104	101 - 108	84 - 92
VEHICLE WEIGHT INFORMATION (KG)					
Gross vehicle weight	1510	1595	1625	1630	1645
Mass in service	1078	1216	1224	1272	1228
Kerb weight	980	1090	1090	1158	1090
Gross train weight	2010	2795	2825	2830	2845
Maximum braked trailer weight	500	1200	1200	1200	1200
Maximum tow ball weight	55	55	55	55	55







NEW PEUGEOT 208: TECHNICAL SPECIFICATIONS

ALL-NEW PEUGEOT e-208

TECHNICAL SPECIFICATION - ELECTRIC

TECHNICAL SPECIFICATION -	ELECTRIC
	ELECTRIC
	Electric 50 kWh 136
DRIVETRAIN	
Fuel type	Electric
Stop and Start functionality	-
Cubic capacity (cc)	-
Maximum power bhp (Kw)	136 (100)
Maximum torque lb/ft (Nm)	192 - 221 (260 - 300)
1-speed automatic	•
BRAKES	
Front and rear discs	•
SUSPENSIONS AND TYRES	
Front suspension	Pseudo MacPherson
Rear suspension	Panhard bar rear train
Size - 16" tyres	195/55 R16
Size - 17" tyres	205/45 R17
REGULATED EMISSIONS	
Carbon monoxide (mg/km)	0
Co2 (mg/km)	0
Nitrogen Oxides (mg/km)	0
Total Hydrocarbons + Nitrogen Oxides (mg/km)	0
Particulate Matter (mg/km)	0
PERFORMANCE	
Maximum speed (mph)	TBC
Acceleration 0-100 kph driver only (sec)	8.1
FUEL CONSUMPTION INFORMATION (WLTP V. Low /	V. High Fuel Consumption)
Carbon Dioxide (CO2) emissions Combined (g/km)**	0
VEHICLE WEIGHT INFORMATION (KG)	
Gross vehicle weight	1918
Mass in service	TBC
Kerb weight	1455 - 1483
Gross train weight	1918
Maximum braked trailer weight	-
Maximum tow ball weight	~

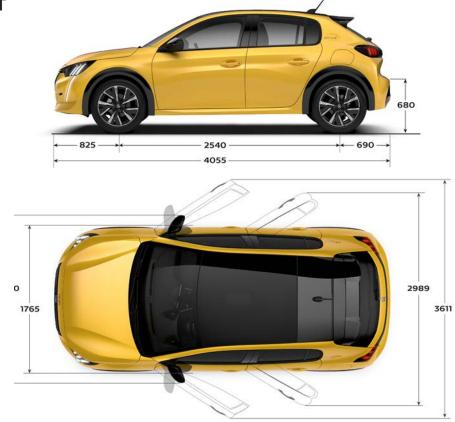




ALL-NEW PEUGEOT e-208 DIMENSIONS

EXTERNAL DIMENSIONS				
Length (mm)	4055			
Width (mm)	1745			
Height without / with roof bars (mm)	1430			
Wheelbase (mm)	2540			
Front / rear overhang (mm)	825 / 690			
Front / rear track width (mm)	1500			
EXTERNAL DIMENSIONS FOR PARKING				
Width with front / rear doors open (mm)	3611/2989			
Width with door mirrors open / folded (mm)	1960/ 1755			
INTERNAL DIMENSIONS				
Number of seats	5			
Front / rear elbow room (mm)	1382 / 1350			
Front / rear shoulder room (mm)	1360 / 1319			
Front / rear head room (mm)	886 / 857			
BOOT, STORAGE & FUEL TANK				
Length with rear seat back up / folded (mm)	674			
Width between wheel housings (mm)	1018			
Min. boot volume (litres)	311			
Max. boot volume (litres)	1106			
Fuel tank capacity (litres)	44 in Puretech / 41 in BlueHdi			

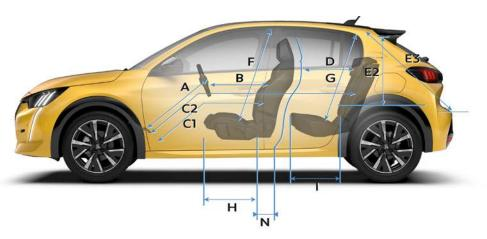
LENGHT



WIDTH/HEIGHT



NEW PEUGEOT 208: DIMENSIONS

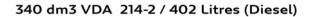




В	640
C1	885
C2	1697
D	812
E	674
E1	1018
E2	536
E3	749
F	886 (877-Panoramic sunroof)
G	857
Н	563
1	541
J	1360
K	1382
L	1319
М	1350
Ν	239

BOOT







299 dm3 VDA 210-2 / 352 Litres (Diesel)



shown are for illustration purposes only. Photographic processes used may alter the depth and tone of the colours shown. As part of a policy on continuous specification improvement, Peugeot reserves the right to modify colours, trims, engine range, options and standard equipment of any time. This specification sheet is not a contractual document or offer of sale. The specified fuel consumption and emission values are the official figures obtained from tests under standardised EU test conditions in accordance with the Worldwide Harmonized Light Vehicles Test Procedure (WLTP), a more realistic test method for measuring fuel consumption (V 100km) and CO2 emissions and are correct at the time of print. WLTP replaces the previous NEDC test method. The included values reflect the standard vehicle excluding additional equipment such as aptional extras and accessories which may have an effect on the fuel consumption (V 100km) and CO2 emissions produced. You can discover more about the WLTP at peugeot le/brand-and-technology/witp