





Spirit of conquest

Bold and commanding, MEGANE Grand Coupé brings new energy to the city. Its lines – solid, dynamic and highlighted with chromium – quickly dominate the scene. Broad shoulders, sculpted sides and a ribbed bonnet radiate confidence. Inspired and statutory, MEGANE Grand Coupé pushes the limits.





Distinctive signs

Its light signature is the first thing people notice. On both sides of the assertive chrome grill, LED PURE VISION lighting equipment is framed by C-shaped LED daytime running lamps that provide a 3D effect and give depth to the vehicle's steely gaze. At the rear, the new lighting signature traces an intense, dark-red horizontal line. Proudly supporting its chrome diamond, MEGANE Grand Coupé affirms its ambition and dominates the road.









Connected universe

Settle into the MEGANE Grand Coupé cockpit and discover its universe of connected technology. At your fingertips, bringing harmony to the dashboard, the R-LINK 2 system and its large touch screen make total control of the vehicle only a touch away. Use Bluetooth® to connect your smartphone and to manage your calls and multimedia content. Choose the MULTI-SENSE driving mode according to your mood for a unique experience. On board, you are the master.




Exclusive advantages





At the wheel of MEGANE Grand Coupé, the driving experience is enriched with driving technologies unique in the sector. Driving bends to your wishes with the MULTI-SENSE system*. The meter, with its seven-inch TFT screen, lets you personalize your driving information display, while the R-LINK 2 connected tablet provides you with numerous functions including navigation, call management and multimedia content reading. Adapted to the distinctive acoustics of Renault MEGANE Grand Coupé, the Arkamys® sound system invites you to enjoy a new musical experience. You'll feel your emotions on a whole new level.





Attention to detail

To illuminate your journeys and bring light into the passenger compartment, New MEGANE Grand Coupé expands your horizons with its glass sunroof. All around you, the richly-furnished interior shows its appeal with its high-end comfort, brushed chrome inserts and refined finishing touches. The customizable ambient lighting highlights the central console and door panels, creating an atmosphere in the passenger compartment to match your mood. On board MEGANE Grand Coupé, experience unrivalled pleasure.





Shared high standards

Your MEGANE Grand Coupé recognises you from afar. As you approach, the headlamps and rear lamps light up, the wing mirrors open up and the interior lights turn on. MEGANE Grand Coupé welcomes drivers and passengers alike with the same high standards for hospitality. In front, the width at the shoulders and elbows is very generous. Particular attention has been paid to the numerous storage spaces distributed throughout the passenger compartment. With all the legroom, you have considerable freedom of movement. Now you're seated—enjoy the trip!







High-Tech Experience

Control over your trip in an innovative and safe vehicle: that is the promise of MEGANE Grand Coupé. While driving assistance technology reassures you, the large R-LINK 2 touch screen puts various functionalities at your fingertips, such as the MULTI-SENSE system and connected services. Your Megane Grand Coupé is a partner in your success.

R-LINK 2: the centralised control system

The R-LINK 2 multimedia system is a veritable intuitive and connected control centre. Use voice control to access navigation or the telephone, find your musical content, manage driving assistance technology, and access various services with nothing more than a touch of the fingers. Customise the display, save your seat and air conditioning settings, and configure up to six different profiles.



Control and peace of mind

A new era of modernity, comfort and safety awaits, thanks to the driver assistance technologies that Renault has installed in MEGANE Grand Coupé. It analyses every situation and instantly activates the appropriate technological solution to protect, warn, or assist its driver.



Lane departure warning and over speed alert. There are more and more road signs. It's not easy to catch every sign; let the camera handle it for you. If you exceed the authorised speed limit, a warning appears on the dashboard. All you have to do is adapt your driving. If you unexpectedly leave your lane, you receive an automatic sound signal.



Adaptive cruise control. The adaptive cruise control automatically adjusts the regulated speed to maintain the proper following distance from the vehicle in front of you or to adapt to speed limits.



Active emergency braking system. This system alerts the driver if there is a risk of collision with the vehicle in front. If the driver reacts insufficiently or not at all, the brakes are activated to prevent or mitigate a collision.

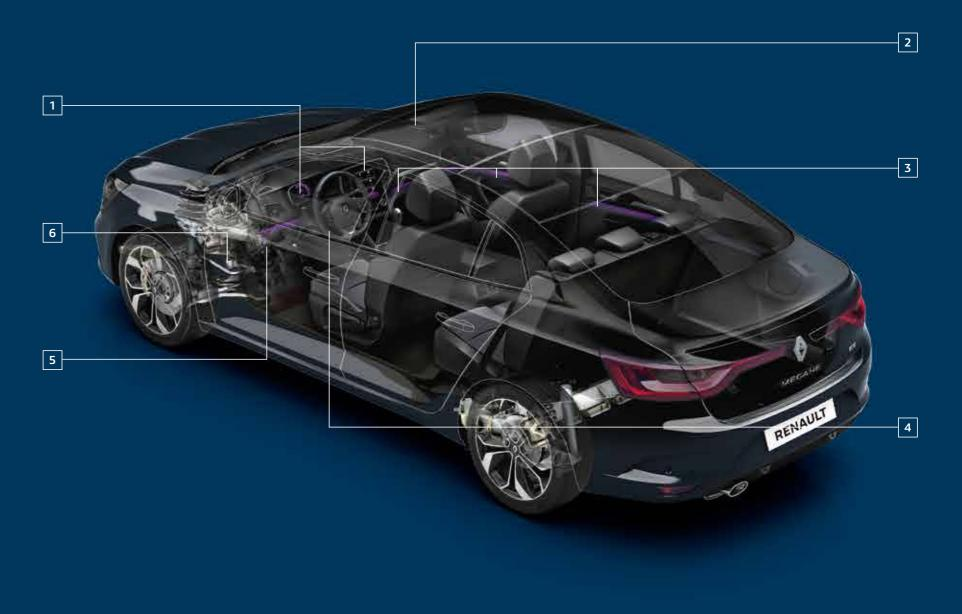


Easy Park Assist. Parallel parking with a flick of the wrist! Hands free parking helps you to identify the parking space configuration (parallel, diagonal or perpendicular), measures the available space and handles the manoeuvre. All you have to do is control the accelerator, brakes and gears. A genuine co-pilot by your side!



A multitude of sensations

Choose between the five driving modes offered by the exclusive MULTI-SENSE system*. The ambient lighting and the dashboard configuration adapt instantly. Increase the responsiveness of your engine with Sport mode, relax the steering and enjoy the road in Comfort mode, choose fuel economy with Eco mode, stay in Neutral mode, or configure Personal mode according to your wishes.



1. Instrumentation display. Each mode comes with its own display style and information. 2. Automatic dual zone air-conditioning. Use Eco mode to control interior temperature and fuel economy. 3. Ambient lighting. Experience multi-sensory pleasure in green, blue, sepia, red or purple. 4. Steering wheel effort. Smart power steering. The steering wheel resistance takes the selected driving mode into account. 5. EDC transmission gear selection. Flexible or quicker gear changes to give you the feeling you are looking for. 6. Engine response and sound. Acceleration responses depend on the mode selected and make it feel as if you are actually changing vehicle.

^{*} Available from Iconic

Efficiency, performance, and sensations

The ENERGY engine product line brings new, efficient technology on board to significantly reduce CO₂ consumption and emissions, all the while guaranteeing driving pleasure and high standards for quality at every level. The engines are all equipped with Stop & Start and energy recovery during braking.



Blue dCi 115

as the manual gearbox.

TCe 140 GPF

Capable of 140 hp at 5,000 rpm and 240 Nm fron 1,600 rpm, the 140 GPF engine offers you the same performance as a 2 litre atmospheric engine! Its direct injection and integrated turbocharger give it exceptional flexibility and responsiveness. Its capacity to operate at high speed without running out of energy gives you comfort and driving pleasure that are second-to-none. It is very quiet, and can be distinguished by its soft-edged sound.

EDC gearbox

The Diesel Blue dCi 115 is a model of efficiency. With Full of technology, the EDC automatic gearbox with its six-speed manual gearbox, it provides a perfect dual clutch transmission combines the comfort of an combination of fuel economy and performance. automatic gearbox with the responsiveness and fuel The automatic EDC dual-clutch gearbox, also economy of a manual gearbox. With its six or seven available, adds flexibility and driving comfort with gears, depending on the engine chosen, it offers you CO₂ emissions and consumption at the same level flexibility, dynamism, and reduced consumption. What more could you ask?



^{*} Fuel consumption and emissions certified in accordance with applicable regulations.



Welcome aboard

MEGANE Grand Coupé is waiting for you! With your handsfree card, unlocking and locking of doors is automatic. The luggage compartment opens when your foot is detected under the rear bumper or nearby by a support on your hands-free card. Enjoy the expansive 503-dm³ storage space above the floor. To adapt to any situation, the rear bench seat has a 1/3-2/3 split-folding design, to free up to 987 dm³ of loading space over 1.9 m.

Colours



GLACIER WHITE (1)



TITANIUM GREY (2) KPN



MINK (2) CNM



PEARL WHITE (3) QNC



MARS RED (3) NPK



COSMOS BLUE (2)



PLATINUM (2) D69



PEARL BLACK (2) **GNE**



DUNE BEIGE (2) HNP

Wheels



DAKOTA



FLORIDA



CALIFORNIA

(1) Non metallic paint (2) Metallic paint (3) Renault i.d. metallic paint

	Glacier White (369)	Pearl White (QNC)	Platinum (D69)	l itanium Grey (KPN)	Mars Red (NPK)	Pearl Black (GNE)	Mink (CNM)	Cosmos Blue (RPR)	Dune Beige (HNP)	
Play	•	0	0	0	0	0	0	0	0	
Iconic	•	0	0	0	0	0	0	0	0	
Signature	•	0	0	0	0	0	0	0	0	

^{• =} Standard (therefore no cost) O = Optional - = Not available It should be noted that printing limitations do not permit the subtle paintwork shades on these pages to be shown with absolute accuracy.

DAKOTA - 16" alloy wheels FLORIDA - 17" diamond cut alloy wheels CALIFORNIA - 18" diamond cut alloy wheels

Play	Iconic	Signature
•	0	-
-	•	-
-	0	•

Standard features

PLAY







DAKOTA - 16" alloy wheels



Carbon Black cloth upholstery

SAFETY & SECURITY

- ABS with EBD (Electronic Brake Distribution) and Emergency Brake Assist
- Airbag front passenger deactivation facility
- Airbags driver and front passenger two stage auto-adaptive
- Anti-drill door locks and ignition barrel
- Automatic headlights and windscreen wipers
- Cruise Control and Speed limiter
- Electric parking brake
- ESP (Electronic Stability Programme) with ASR (Anti-Skid Regulation) and ULC (understeer logic control)
- Front fog lights
- Hill start assist
- Headrests Front Two height adjustable headrests
- Headrests Rear Three height adjustable headrests
- ISOFIX points on outer rear seats

- LED DRL Daytime running lights
- R.A.I.D. (Renault Anti Intruder Device) -Automatic locking of the doors & boot over 10mph
- Rear Parking sensors
- Tyre Pressure Monitor
- Visio system (lane departure warning, traffic sign recognition, automatic high/ low beam)

EXTERIOR

- DAKOTA 16" alloy wheels
- Door handles body coloured
- Door mirrors Body coloured shell
- · Door mirrors Electrically adjustable, heated and folding

INTERIOR

- Carbon Black cloth upholstery
- Central rear armrest with cup holder
- Front centre armrest with storage
- Heated rear screen
- Seats 3-seat rear bench
- Seats rear 60:40 split folding
- Tinted windows

COMFORT AND CONVENIENCE

- Automatic Dual Zone Climate control
- Bluetooth Connectivity
- Fingertip audio system remote control
- Electric front windows
- Exterior temperature indicator
- Halogen headlights
- Hands free keycard
- Seat Driver height and lumbar adiustable
- Seat Passenger height and lumbar adjustable

• Socket - Front - 12v socket

- · Steering wheel power assisted, height, rake and reach adjustable
 - Sun visor with illuminating mirror

CONNECTIVITY & SOUND SYSTEM*

- 7" touchscreen, FM/AM tuner, Bluetooth® audio streaming and hands-free calls, USB and AUX sockets, voice control, vehicle applications
- Compatible with Apple CarPlay™ & Android Auto™

Standard features

ICONIC (additional equipment to PLAY)







Carbon Black synthetic leather and cloth upholstery

FLORIDA - 17" diamond cut alloy wheels

SAFETY & SECURITY

Rear parking camera sensors

EXTERIOR

• FLORIDA - 17" diamond cut alloy wheels

INTERIOR

- Windows extra tinted rear and tailgate
- Digital speedometer (7" TFT screen)

COMFORT AND CONVENIENCE

- 8.7" touchscreen, TomTom® LIVE services with Western European mapping, FM/AM tuner, Bluetooth® audio streaming and hands-free calls, USB and AUX sockets, voice control, vehicle applications*
- Hands-free boot opening
- Multisense system Ambient lighting and driving mode select
- Lights boot, front footwell and rear door lighting

Standard features

SIGNATURE (additional equipment to ICONIC)







Black leather upholstery

CALIFORNIA - 18" diamond cut alloy wheels

INTERIOR

- Leather Seats
- Electrochrome Rear View Mirror


SAFETY & SECURITY

- Full LED headlights
- AEBS: Advanced emergency braking system
- Rear parking camera and rear parking sensors



Accessories

Leisure



1. Towbar-mounted bike rack. Safely and easily carries two to four bicycles. Depending on the model, it can be folded or:tled for easy access to the boot. 2. Roof cargo carrier. Combining style, comfort, safety and utility, Renault offers a wide range of roof cargo carriers for optimised loading capacity. 3. Boot liner. Ideal for easily transporting various items while keeping your vehicle's interior clean. Effectively protects and preserves the boot carpet. Designed for a perfect fit. 4. Textile floor mats. Renault floor mats are custom-designed to perfectly match your vehicle's interior in order to protect and preserve the original carpet. 5. Focal Music Premium. Sets the standard for vehicle audio systems. Make your vehicle a powerful sound experience.



5.







Style



Lit door sill. Protects your door entrance from minor impacts while adding a touch of elegance and originality.
 Chrome rearview-mirror covers enhance and protect the rearview mirrors.
 Sport pedal unit. Adds a sporty touch to the driver's side. Non-slip coating provides the necessary grip.
 17" alloy wheels. Dynamic and refined.







Key information

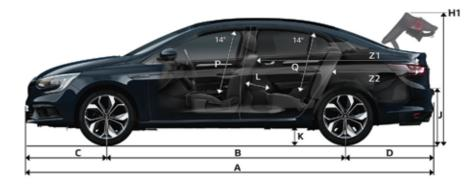
VERSIONS	CO₂ emissions (g/km) Combined WLTP*	Fuel consumption (l/100km) Combined WLTP*	CO ₂ Band	НР
Play TCe 140 GPF	138	6.1	B1	140
Play TCe 140 EDC GPF	142	6.3	B1	140
Play Blue dCi 115	117	4.5	A3	115
Play Blue dCi 115 EDC	128	4.9	A3	115
Iconic TCe 140 GPF	142	6.3	B1	140
Iconic TCe 140 EDC GPF	149	6.6	B1	140
Iconic Blue dCi 115	123	4.7	A3	115
Iconic Blue dCi 115 EDC	132	5	A3	115
Signature TCe 140 GPF	147	6.5	B1	140
Signature TCe 140 EDC GPF	150	6.6	B2	140
Signature Blue dCi 115	128	4.9	A3	115
Signature Blue dCi 115 EDC	134	5.1	A3	115

*WLTP figures shown are for comparability purposes; only compare figures with vehicle tested to the same technical procedures. Actual real world driving results may vary depending on factors such as weather conditions, driving styles, vehicle load or any accessoried fitted after registration. WLTP is a new test used for fuel consumption and CO₂ figures however for 2019 the CO₂ figures are based on the outgoing (NEDC) test cycle which will be used to calculate vehicle tax on first registration available in your local dealer. WLTP emissions and consumption values shown are for a standard vehicle with no options. Most Renault cars are fitted with an optional spare wheel at no extra cost, which will typically increase the WLTP CO₂ emissions by 1 g/km. Your dealer will be able to confirm the CO₂ emissions of your selected car with its specified options.

OPTIONS	Play	lconic	Signature
Metallic paint	0	0	0
Renault i.d metallic paint - Pearl White & Mars Red	0	0	0
8.7" touchscreen R-Link 2	0	•	•
Sunroof	-	-	0
16" DAKOTA alloy wheels	•	0	-
17" FLORIDA alloy wheels	0	•	-
18" CALIFORNIA diamond cut alloy wheels	-	0	•

OPTION PACKS	Play	Iconic	Signature
Parking Pack - Front and rear parking sensors, Rear parking camera	0	•	•
Parking Pack Premium - Hands Free Parking, 360° parking sensors and Blind spot warning	-	0	0
Safety Pack Premium - Adaptive cruise control, Distance warning and AEBS	-	0	-
Horizon Pack - Sunroof and Electrochrome rearview mirrors	0	0	-
Leather Pack - Black leather upholstery	-	0	•
Look Pack - 17" NEVADA alloy wheels and extra tinted windows	0	-	-
Look Pack Premium - 17" FLORIDA diamond cut alloy wheels and extra tinted windows	0	-	-

Dimension diagrams









Total luggage compartment VDA volume (dm³) Total luggage compartment VDA volume from folded rear seats to roof (dm3)

Dimensioned drawing (mm)

nensionea arawing (min)	
Overall length	4632
Wheelbase	2711
Front overhang	919
Rear overhang	1002
Front track	1577

Dimensioned drawing (mm)

F	Rear track	1574
G/G1	Overall width without/includind door mirrors	1814/2058
Н	Unladen height	1443
H1	Height with tailgate open	1706
J	Unladen luggage compartment sill height	707
K	Unladen road clearance	136
L	Knee romm in 2 nd row	216
М	Front elbow width	1492
M1	Rear elbow width	1413
N	Front sholder width	1441

DIIII	erisioneu urawing (mim)	
N1	Rear sholder width	1390
P	Front headroom, sear in mediaum position	840
Q	Rear headroom	851
Υ	Width of upper luggage compartment entrance	945
Y1	Interior luggage compartment width	1114
Y2	Interior width between wheel arches	1108
Z 1	Max. loading length with rear seats folded down	1904
Z2	Loading length behind rear seats	1084

*Toit normal/Toit ouvrant.

^{• =} standard; o = optional; - = not available; FOC = Free of charge option † Not compatible with emergency spare wheel or space saver emergency spare wheel

Equipment and options

	Play	lconic	Signature
SAFETY AND DRIVING ASSISTANCE			
SAFETY			
Driver and passenger adaptive front airbags (passenger airbag can be disabled)	•	•	•
Lateral pelvis / chest-level airbags for driver and front-seat passenger	•	•	•
Front and rear curtain head airbags	•	•	•
Hands-Free central locking	•	•	•
ABS	•	•	•
Active emergency braking system	0	0	•
ESP/ASR with hill start assist (HSA)	•	•	•
LED indicators integrated into the door mirrors with highway function (3-flash)	•	•	•
Spare wheel	•	•	•
ISOFIX attachment system on rear side seats	•	•	•
Tyre pressure monitoring system	•	•	•
Headlights with LED daytime running lamps (6 LED)	-	-	-
Fog lights	•	•	•
Daytime running lights with LED light guides and 3D effect	•	•	•
Full LED Pure Vision headlights	-	-	•
Electric parking brake	•	•	•
DRIVING SUPPORT SYSTEMS			
Rear parking sensors	•	-	-
Rear parking camera with front and rear parking sensors	0	•	•
Parking Pack Premium	-	0	0
Automatic full-beam and dipped headlamp activation	0	0	•
Cruise control and speed limiter	•	•	•
Lane departure warning	-	•	•
Adaptive cruise control	-	*	0
Blind spot warning	-	*	*
Trafic Sign Recognition	-	*	•
Safe distance warning alert	-	*	•
DRIVING			
Height- and depth-adjustable steering wheel	•	•	•
Eco mode programme	•	•	•
Renault MULTI-SENSE system	-	•	•
Eco advice/gear shift indicator	•	•	•
Eco-driving coaching system	•	•	•
COMFORT & MULTIMEDIA			
COMFORT			
Panoramic sunroof	-	*	0
Height-adjustable front/rear headrests	•	•	•
1/3-2/3 folding rear bench seat	•	•	•
Rear armrest	•	•	•
Hands-free Renault card with remote locking	•	•	•


	DYNAMIQUE NAV	DYNAMIQUE S NAV	SIGNATURE
Manual air conditioning with particle filter	•	-	-
Dual-zone automatic climate control	•	•	•
One-touch electric front windows	•	•	•
One-touch electric rear windows	•	•	•
Dark tinted privacy side window glasses & rear glass with heating function	-	•	•
Hands-Free boot opening (by foot detection under bumper)	0	•	•
Electrochrome rear-view mirror	*	*	•
Prismatic room mirror with light and rain sensor	0	0	•
Electric demisting door mirrors	•	•	•
Electric demisting and folding door mirrors	0	•	•
Height-adjustable driver's seat	-	-	•
Height-adjustable driver's seat with lumbar adjustment	•	•	•
Height-adjustable passenger seat	0	0	•
MULTIMEDIA			
Bluetooth® phone connectivity with audio streaming	•	•	•
R-LINK 2: multimedia radio with 7" touchscreen, 8 speakers, 2 USB ports and 1 jack	•	-	-
R-LINK 2: connected multimedia system with vertical 8.7" touchscreen and navigation system	0	•	•
Front 12V socket	•	•	•
Rear 12V socket	•	•	•
DESIGN			
INTERIOR DESIGN			
Front central storage console with armrest	•	•	•
3 cylinder analog instrument cluster	-	-	-
7"TFT instrument cluster with colour matrix	•	•	•
Front and rear door panel ambient lighting	•	•	•
Cloth upholstery	-	-	-
Black cloth with synthetic leather upholstery	•	•	-
Black leather upholstery	-	0	•
Foam steering wheel	-	-	-
Leather* steering wheel	•	•	•
EXTERIOR DESIGN			
Chrome exhaust tail pipe	•	•	•
16" steel wheels with wheel trims	-	-	-
DAKOTA - 16" alloy wheels	•	0	-
FLORIDA - 17" diamond cut alloy wheels	0	•	-
CALIFORNIA - 18" diamond cut alloy wheels	-	0	•
Chrome window weatherstrips	•	•	•
Metallic paint	0	0	0
Body-coloured door handles with chrome strip	•	•	•
Welcome sequence when opening the vehicle with lighting signature illumination	-	-	-
Welcome sequence when approaching the vehicle with lighting signature illumination and ground lighting	•	•	•
Tinted windows and rear windscreen	•	•	•

(1) Bovine leather. The seats are fully upholstered in pigmented corrected grain leather / calfskin on the front side of the seat cushion, the seat back, the headrests and the side supports. The other parts are upholstered in coated fabric.

Technical Specifications

	Blue dCi 115	Blue dCi 115 EDC	TCe 140 GPF	TCe 140 GPF EDC
	Euro 6D Temp	Euro 6D Temp	Euro 6D Temp	Euro 6D Temp
iuel	Diesel	Diesel	Petrol	Petrol
Depollution post-processing	DOC + SCRF	DOC + SCRF	GPF	GPF
DISTRIBUTION				
Vheel Rims/Certification	J16	J16	A16	A16
ngine Type	Cast iron Inline 4 - cylinder	Cast iron Inline 4 - cylinder	Alu inline 4 - cylinder	Alu inline 4 - cylinder
Capacity (cm³)	1,461	1,461	1,330	1,330
Bore x stroke (mm)	76x80.5	76x80.5	72.2x81.2	72.2x81.2
lumber of cylinders/Valves	4/8	4/8	4/16	4/16
1ax. power kW EEC (hp) at the speed of (rpm)	85 (115) / 3,750	85 (115) / 3,750	103 (140) / 5,000	103 (140) / 5,000
Max. torque Nm EEC (m.kg) at the speed of (rpm)	260 / 2,000	260 / 2,000	240 / 1,600	240 / 1,600
ype of timing	Belt	Belt	Chain	Chain
Notorised vents	No	No	No	No
article filter	Yes	Yes	Yes	Yes
top & Start and energy recevery from braking	Yes	Yes	Yes	Yes
iearbox type	Manual	Auto	Manual	Auto
lumber of gears	6	7	6	7
PERFORMANCE				
op speed (km/h)	191	197	203	205
,000 m stopping distance (s)	33	35.2	30.6	31.5
I-100 km/h (s)	11.3	10.8	9.7	9
1id-range acceleration: 80km/h - 120 km/h (s) in 4th/5th	8/10	8.1	8.1 / 10.3	8.2
THE CONCLINABILION AND EMISSIONIS*(1)				
FUEL CONSUMPTION AND EMISSIONS*(1) Combined cycle (I/100km)	4.5 - 4.9	4.9 - 5.1	6.1-6.5	6.3 - 6.6
Ω ₂ (g/km combined cycle)	117 - 128	128-134	138-147	142 - 150
Fuel tank capacity in (L)	49	49	49.7	49.7
FUEL ECONOMY ASSISTANCE Eco mode	Yes	Yes	Yes	Yes
ECO2 DRIVING	Yes according to initial samples	Yes according to initial samples	Yes according to initial samples	Yes according to initial sample
	res according to mittal samples	res according to midal samples	res according to initial samples	res according to milital sample
CHASSIS-STEERING AND AXLES				
/ariable power assist	Yes	Yes	Yes	Yes
urning circle, kerb-to-kerb (m) official measurement	11.1	11.1	11.1	11.1
BRAKING				
BRAKING ront: ventilated discs Ø (mm)	280x24 Ø54	280x24 Ø54	280x24 Ø54	280x24 Ø54
BRAKING Front: ventilated discs Ø (mm) Rear: plain disc Ø (mm)	280x24 Ø54 260x8 Ø34	280x24 Ø54 260x8 Ø34	280x24 Ø54 260x8 Ø34	280x24Ø54 260x8Ø34
BRAKING Front: ventilated discs Ø (mm) Rear: plain disc Ø (mm) Emergency brake assist	280x24 Ø54 260x8 Ø34 Yes	280x24 Ø54 260x8 Ø34 Yes	280x24 Ø54 260x8 Ø34 Yes	280x24 Ø54 260x8 Ø34 Yes
BRAKING Front: ventilated discs Ø (mm) Rear: plain disc Ø (mm) Emergency brake assist	280x24 Ø54 260x8 Ø34	280x24 Ø54 260x8 Ø34	280x24 Ø54 260x8 Ø34	280x24Ø54 260x8Ø34
BRAKING Front: ventilated discs Ø (mm) Rear: plain disc Ø (mm) Emergency brake assist Electronic stability control - ESC	280x24 Ø54 260x8 Ø34 Yes	280x24 Ø54 260x8 Ø34 Yes	280x24 Ø54 260x8 Ø34 Yes	280x24 Ø54 260x8 Ø34 Yes
BRAKING Front: ventilated discs Ø (mm) Rear: plain disc Ø (mm) Emergency brake assist Electronic stability control - ESC WHEELS AND TYRES	280x24 Ø54 260x8 Ø34 Yes	280x24 Ø54 260x8 Ø34 Yes	280x24 Ø54 260x8 Ø34 Yes	280x24 Ø54 260x8 Ø34 Yes
BRAKING Front: ventilated discs Ø (mm) Rear: plain disc Ø (mm) Emergency brake assist Electronic stability control - ESC WHEELS AND TYRES Standard tyre size	280x24 Ø54 260x8 Ø34 Yes Yes	280x24 Ø54 260x8 Ø34 Yes Yes	280x24 Ø54 260x8 Ø34 Yes Yes	280x24 Ø54 260x8 Ø34 Yes Yes
BRAKING Front: ventilated discs Ø (mm) Rear: plain disc Ø (mm) Emergency brake assist Electronic stability control - ESC WHEELS AND TYRES Standard tyre size Eyre inflation kit	280x24 Ø54 260x8 Ø34 Yes Yes	280x24 Ø54 260x8 Ø34 Yes Yes	280x24 Ø54 260x8 Ø34 Yes Yes	280x24 Ø54 260x8 Ø34 Yes Yes
BRAKING Front: ventilated discs Ø (mm) Rear: plain disc Ø (mm) Freergency brake assist Flectronic stability control - ESC WHEELS AND TYRES Standard tyre size Fyre inflation kit Freergency spare wheel (depending on country)	280x24 Ø54 260x8 Ø34 Yes Yes 205/55R16 Standard	280x24 Ø54 260x8 Ø34 Yes Yes 205/55R16 Standard	280x24 Ø54 260x8 Ø34 Yes Yes 205/55 R16 Standard	280x24 Ø54 260x8 Ø34 Yes Yes 205/55 R16 Standard
BRAKING front: ventilated discs Ø (mm) Rear: plain disc Ø (mm) Rear:	280x24 Ø54 260x8 Ø34 Yes Yes 205/55R16 Standard Option	280x24 Ø54 260x8 Ø34 Yes Yes 205/55R16 Standard Option	280x24 Ø54 260x8 Ø34 Yes Yes 205/55 R16 Standard Option	280x24 Ø54 260x8 Ø34 Yes Yes 205/55 R16 Standard Option
BRAKING Front: ventilated discs Ø (mm) Rear: plain disc Ø (mm) Emergency brake assist Electronic stability control - ESC WHEELS AND TYRES Standard tyre size Eyre inflation kit Emergency spare wheel (depending on country) WEIGHTS (KG) Unladen kerb weight min/max	280x24 Ø54 260x8 Ø34 Yes Yes Yes 205/55R16 Standard Option 1,375 / 1,467	280x24 Ø54 260x8 Ø34 Yes Yes 205/55R16 Standard Option	280x24 Ø54 260x8 Ø34 Yes Yes Yes 205/55 R16 Standard Option 1,320 / 1,440	280x24 Ø54 260x8 Ø34 Yes Yes 205/55 R16 Standard Option
BRAKING Front: ventilated discs Ø (mm) Rear: plain disc Ø (mm) Emergency brake assist Electronic stability control - ESC WHEELS AND TYRES Standard tyre size Tyre inflation kit Emergency spare wheel (depending on country) WEIGHTS (KG) Jaladen kerb weight min/max Maximum permissible laden weight (MPLW)	280x24 Ø54 260x8 Ø34 Yes Yes Yes 205/55R16 Standard Option 1,375 / 1,467 1,929	280x24 Ø54 260x8 Ø34 Yes Yes 205/55R16 Standard Option 1,403 / 1,493 1,955	280x24 Ø54 260x8 Ø34 Yes Yes 205/55 R16 Standard Option 1,320 / 1,440 1,834	280x24 Ø54 260x8 Ø34 Yes Yes 205/55 R16 Standard Option 1,307 / 1,396 1,858
Furning circle, kerb-to-kerb (m) official measurement BRAKING Front: ventilated discs Ø (mm) Rear: plain disc Ø (mm) Emergency brake assist Lectronic stability control - ESC WHEELS AND TYRES Standard tyre size Eye inflation kit Emergency spare wheel (depending on country) WEIGHTS (KG) Unladen kerb weight min/max Maximum permissible laden weight (MPLW) Errors train weight (GTW) Max braked trailer weight (within the GTW limit)	280x24 Ø54 260x8 Ø34 Yes Yes Yes 205/55R16 Standard Option 1,375 / 1,467 1,929 3,579	280x24 Ø54 260x8 Ø34 Yes Yes 205/55R16 Standard Option 1,403 / 1,493 1,955 3,605	280x24 Ø54 260x8 Ø34 Yes Yes Yes 205/55 R16 Standard Option 1,320 / 1,440 1,834 3,484	280x24 Ø54 260x8 Ø34 Yes Yes 205/55 R16 Standard Option 1,307 / 1,396 1,858 3,508
BRAKING Front: ventilated discs Ø (mm) Rear: plain disc Ø (mm) Front: ventilated discs Ø (mm)	280x24 Ø54 260x8 Ø34 Yes Yes Yes 205/55R16 Standard Option 1,375 / 1,467 1,929	280x24 Ø54 260x8 Ø34 Yes Yes 205/55R16 Standard Option 1,403 / 1,493 1,955	280x24 Ø54 260x8 Ø34 Yes Yes 205/55 R16 Standard Option 1,320 / 1,440 1,834	280x24 Ø54 260x8 Ø34 Yes Yes 205/55 R16 Standard Option 1,307 / 1,396 1,858

^{*}WLTP figures shown are for comparability purposes; only compare figures with vehicle tested to the same technical procedures. Actual real world driving results may vary depending on factors such as weather conditions, driving styles, vehicle load or any accessoried fitted after registration. WLTP is a new test used for fuel consumption and CO₂ figures however for 2019 the CO₂ figures are based on the outgoing (NEDC) test cycle which will be used to calculate vehicle tax on first registration available in your local dealer. WLTP emissions and consumption values shown are for a standard vehicle with no options. Most Renault cars are fitted with an optional spare wheel at no extra cost, which will typically increase the WLTP CO₂ emissions by 1 g/km. Your dealer will be able to confirm the CO₂ emissions of your selected car with its specified options.



Renault Services



Renault Bank, choose the finance solution that best suits your needs.

At **Renault Bank**, we pride ourselves on being:

- Flexible. We have flexible payment plans. We can tailor the term, the deposit or the repayment to meet your needs
- **Competitive.** We offer competitive rates and attractive financial packages you will not find anywhere else.
- Simple. We provide an easy application process, quick decision and minimum paperwork, all at your Local Dealer.
- Creditable. We are part of one of Europe's largest motor finance companies and offers financial services to millions of customers everyday.

Renault Bank is a trading name of RCI Banque Branch Ireland, a wholly owed subsidiary of the Renault Group. RCI Banque is regulated by the French banking authority and is supervised by the Central Bank of Ireland for conduct of business purposes.

Renault Warranty

Mégane Grand Coupé comes with a 5 year / 200,000km Renault manufacturer warranty. For further details please visit www.renault.ie/services/renault-warranty



^{*5} year / 200,000 km Renault manufacturer warranty.